Big Data Complex Data

A Simple Hard Problem A Practical Abstract Framework

A mutual fund manager needs to measure holdings overlap with other funds Account defineMethod: [|getHoldingsOverlap| *!lowerPct* <- *pctEq* * 0.8; *!upperPct* <- ... ; holdings send: [security]. select: [type isEquity]. collectListElementsFrom: [holdings]. groupedBy: [account]. *select:* [*pctEq* >= ^*my lowerPct* && $pctEq \le ^my upperPct$]. extendBy: [!xref <- ^my holdings;</pre> !ofactor <- groupList total: [</pre> percentOfPort min: ([^]my xref at: security. percentOfPort) 1. sortDown: [ofactor]];

Account defineMethod: [|getHoldingsOverlap| !lowerPct <- pctEq * 0.8; !upperPct <- ... ; holdings send: [security]. select: [type isEquity]. collectListElementsFrom: [holdings]. groupedBy: [account]. select: [pctEq >= ^my lowerPct && pctEq <= ^my upperPct]. extendBy: [!xref <- ^my holdings; !ofactor <- groupList total: [percentOfPort min: (^my xref at: security. percentOfPort)]]. sortDown: [ofactor]

A mutual fund manager needs to measure holdings overlap with other funds

Is this an application program or a database query?

Account defineMethod: [|getHoldingsOverlap| !lowerPct <- pctEq * 0.8; !upperPct <- ... ; holdings send: [security]. select: [type isEquity]. collectListElementsFrom: [holdings]. groupedBy: [account]. select: [pctEq >= ^my lowerPct && pctEq <= ^my upperPct]. extendBy: [!xref <- ^my holdings; !ofactor <- groupList total: [percentOfPort min: (^my xref at: security. percentOfPort)]]. sortDown: [ofactor]

A mutual fund manager needs to measure holdings overlap with other funds

Is this an application program or a database query?

This product space query can easily touch large parts of a large database.

A mutual fund manager needs to measure holdings overlap with other funds

Is this an application program or a database query?

This product space query can easily touch large parts of a large database.

Does the conceptual vocabulary exist in SQL to expose a group's constituents?

Account defineMethod: [|getHoldingsOverlap| !lowerPct <- pctEq * 0.8; !upperPct <- ... ; holdings send: [security]. select: [type isEquity]. collectListElementsFrom: [holdings]. groupedBy: [account]. select: [pctEq >= ^my lowerPct && pctEq <= ^my upperPct]. extendBy: [!xref <- ^my holdings; !ofactor <- groupList total: [percentOfPort min: (^my xref at: security. percentOfPort)]

sortDown: [ofactor] ;

A mutual fund manager needs to measure holdings overlap with other funds

Is this an application program or a database query?

This product space query can easily touch large parts of a large database.

Does the conceptual vocabulary exist in SQL to expose a group's constituents?

Does the conceptual framework exist in either SQL or NoSQL to optimize this?

Account defineMethod: [|getHoldingsOverlap| !lowerPct <- pctEq * 0.8; !upperPct <- ... ; holdings send: [security]. select: [type isEquity]. collectListElementsFrom: [holdings]. groupedBy: [account]. select: [pctEq >= ^my lowerPct && pctEq <= ^my upperPct]. extendBy: [!xref <- ^my holdings; !ofactor <- groupList total: [percentOfPort min: (^my xref at: security. percentOfPort)

sortDown: [ofactor]

A mutual fund manager needs to measure holdings overlap with other funds

Is this an application program or a database query?

This product space query can easily touch large parts of a large database.

Does the conceptual vocabulary exist in SQL to expose a group's constituents?

Does the conceptual framework exist in either SQL or NoSQL to optimize this?

What if this application is run for a collection of accounts? FundUniverse do: [^self getHoldingsOverlap first: 10 . do: [...]] Account defineMethod: [|getHoldingsOverlap| !lowerPct <- pctEq * 0.8; !upperPct <- ... ; holdings send: [security]. select: [type isEquity]. collectListElementsFrom: [holdings]. groupedBy: [account]. select: [pctEq >= ^my lowerPct && pctEq <= ^my upperPct]. extendBy: [!xref <- ^my holdings; !ofactor <- groupList total: [percentOfPort min: (^my xref at: security. percentOfPort)

sortDown: [ofactor]

A mutual fund manager needs to measure holdings overlap with other funds

Is this an application program or a database query?

This product space query can easily touch large parts of a large database.

Does the conceptual vocabulary exist in SQL to expose a group's constituents?

Does the conceptual framework exist in either SQL or NoSQL to optimize this?

Account defineMethod: [|getHoldingsOverlap| !lowerPct <- pctEq * 0.8; !upperPct <- ... ; holdings send: [security]. select: [type isEquity]. collectListElementsFrom: [holdings]. groupedBy: [account]. select: [pctEq >= ^my lowerPct && pctEq <= ^my upperPct]. extendBy: [!xref <- ^my holdings; !ofactor <- groupList total: [percentOfPort min: (^my xref at: security. percentOfPort)]

sortDown: [ofactor]

What if this application is run for a collection of accounts? FundUniverse do: [^self getHoldingsOverlap first: 10 . do: [...]] Or depends on the context dependent fabric of relationships in the data itself?

2 yearsAgo evaluate: [MyFund getHoldingsOverlap ...]

A mutual fund manager needs to measure holdings overlap with other funds

Is this an application program or a database query?

This product space query can easily touch large parts of a large database.

Does the conceptual vocabulary exist in SQL to expose a group's constituents?

Does the conceptual framework exist in either SQL or NoSQL to optimize this?


Account defineMethod: [|getHoldingsOverlap| !lowerPct <- pctEq * 0.8; !upperPct <- ... ; holdings send: [security]. select: [type isEquity]. collectListElementsFrom: [holdings]. groupedBy: [account]. select: [pctEq >= ^my lowerPct && pctEq <= ^my upperPct]. extendBy: [!xref <- ^my holdings; !ofactor <- groupList total: [percentOfPort min: (^my xref at: security. percentOfPort)]

sortDown: [ofactor]

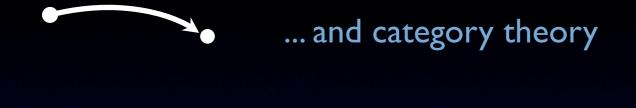
What if this application is run for a collection of accounts? FundUniverse do: [^self getHoldingsOverlap first: 10 . do: [...]] Or depends on the context dependent fabric of relationships in the data itself? 2 yearsAgo evaluate: [MyFund getHoldingsOverlap ...]

Or both !!

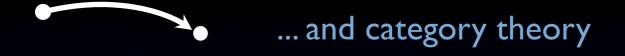
The power of the arrow ...



The power of the arrow ...

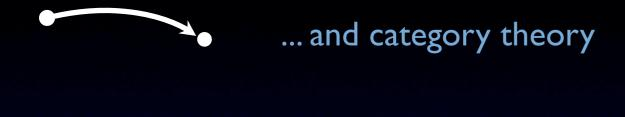


The power of the arrow ...

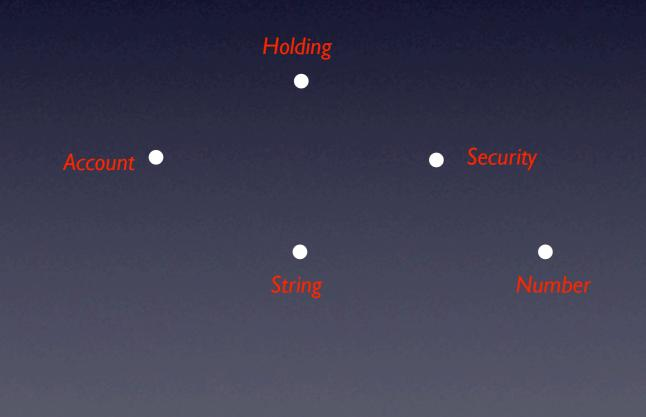


A relationship centric view of the world...

The power of the arrow ...



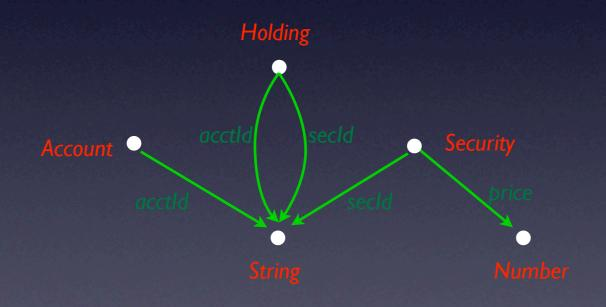
A relationship centric view of the world... ... in which Sets (nodes) are structure-less



The power of the arrow ...

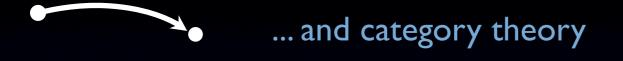


A relationship centric view of the world... ... in which Sets (nodes) are structure-less

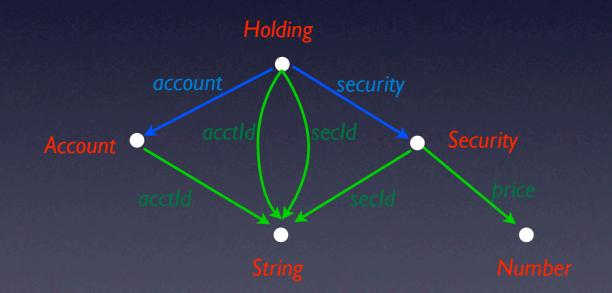


... and Functions (arrows) are structure-rich

The power of the arrow ...

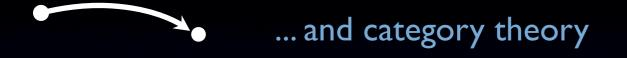


A relationship centric view of the world... ... in which Sets (nodes) are structure-less

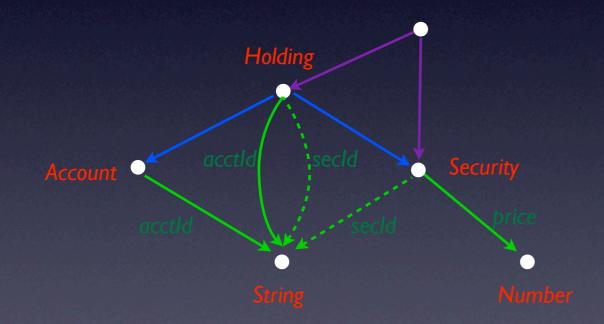


... and Functions (arrows) are structure-*rich* ... it generalizes the relational model

The power of the arrow ...



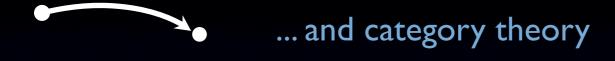
A relationship centric view of the world... ... in which Sets (nodes) are structure-less



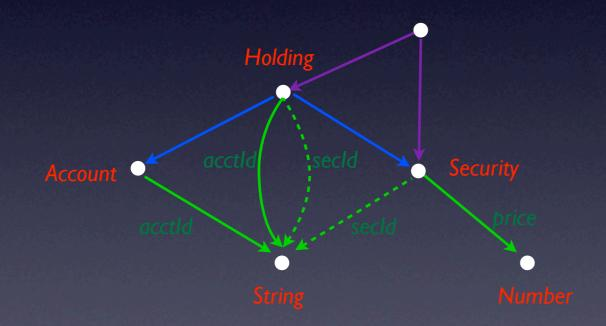
... and Functions (arrows) are structure-*rich* ... it generalizes the relational model ... and models its computations (e.g. *join*)

The power of the arrow ...

Something else to consider...

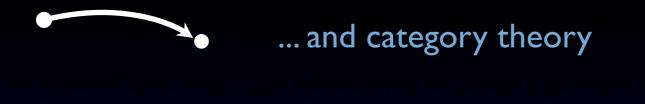


A relationship centric view of the world... ... in which Sets (nodes) are structure-less

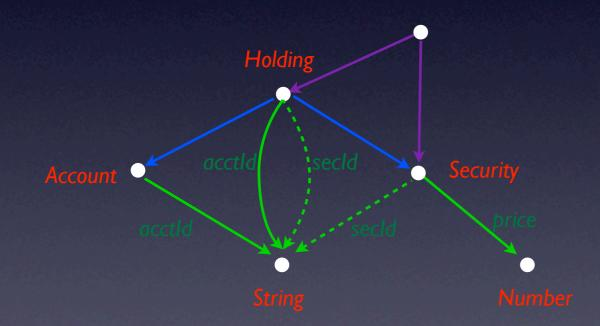


... and Functions (arrows) are structure-*rich* ... it generalizes the relational model ... and models its computations (e.g. *join*)

The power of the arrow ...

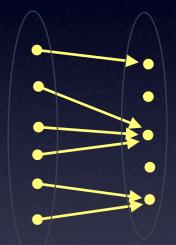


A relationship centric view of the world... ... in which Sets (nodes) are structure-less

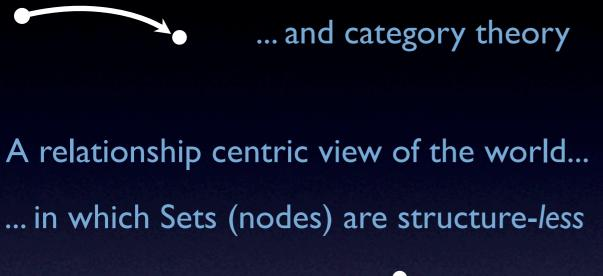


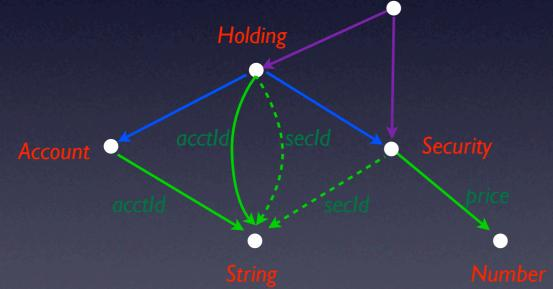
... and Functions (arrows) are structure-*rich* ... it generalizes the relational model ... and models its computations (e.g. *join*) Something else to consider...

If reading an arrow in the natural (forward) direction models a functional relationship, what does reading it in reverse model?



The power of the arrow ...

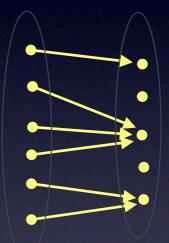




... and Functions (arrows) are structure-*rich* ... it generalizes the relational model ... and models its computations (e.g. *join*)

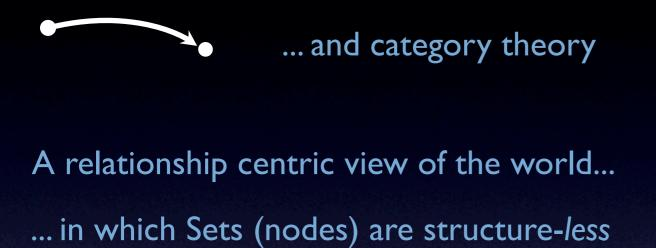
Something else to consider...

If reading an arrow in the natural (forward) direction models a functional relationship, what does reading it in reverse model?



Collections !!!

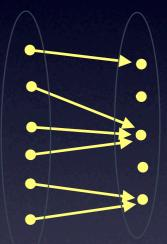
The power of the arrow ...



Holding Account accild seed Security accid seed price

... and Functions (arrows) are structure-*rich* ... it generalizes the relational model ... and models its computations (e.g. *join*) Something else to consider...

If reading an arrow in the natural (forward) direction models a functional relationship, what does reading it in reverse model?



Collections !!!

A proven, powerful, unifying theory for data base programming.

Intrigued?